

Northern Policy Institute

City of Thunder Bay Executive Management Team 23 February 2017 by President & CEO, Charles Cirtwill

What is NPI?

Northern Policy Institute is a **think tank** that conducts **independent** policy work, to be used as **evidence-based** analysis for **effective** decision making to sustain and grow Northern Ontario.

- Independent authors are free from interference from everyone, including us
- Non-partisan we do not take "sides"
- Evidence based we collect, measure and interpret data
- IN the North we deal with local, regional, provincial, national and international issues from a northern perspective
- Not an advocacy group (ideas, not interests) and NOT a consultant

Three ways **YOUR** issue gets on **OUR** to-do list

1. Top Ten Northern Issues:

Northern Policy Institute is the ONLY Think Tank in Canada that sets its research agenda based on feedback we receive from our community members, all 780,000 of them. We update, on a quarterly basis, the "top ten" issues we are hearing about.

2. Single Window on Northern Issues:

YOU do the work, commission the study, and you send it to us for re-publication or dissemination. A big part of our job involves avoiding wasteful duplication of effort and getting the word out about what has already been done.

3. Willing to Partner – but no guarantees:

NOT a consulting service, but will partner – in cash, or in kind – to expedite needed work. We just can't promise you will like the answer.

Specific Partnership Opportunities – NPI & City of Thunder Bay

1. Measuring Sustainable Growth

• Improve balance and quality of measures by working together to identify, track and share

2. Knowledge North (data and research sharing)

• Maximize value of online research library by working together

3. Data Usage Workshops

- (Labour Market 101, how to sessions for NODC/Northbynumbers, communityaccounts, knowledge north note sessions are 1hr to full day)
- Looking for partners to host training sessions you run the event, we provide session and materials

4. Northern Ontario Data Consortium (NODC)

Combine resources to share data purchase costs and lower barriers for everyone

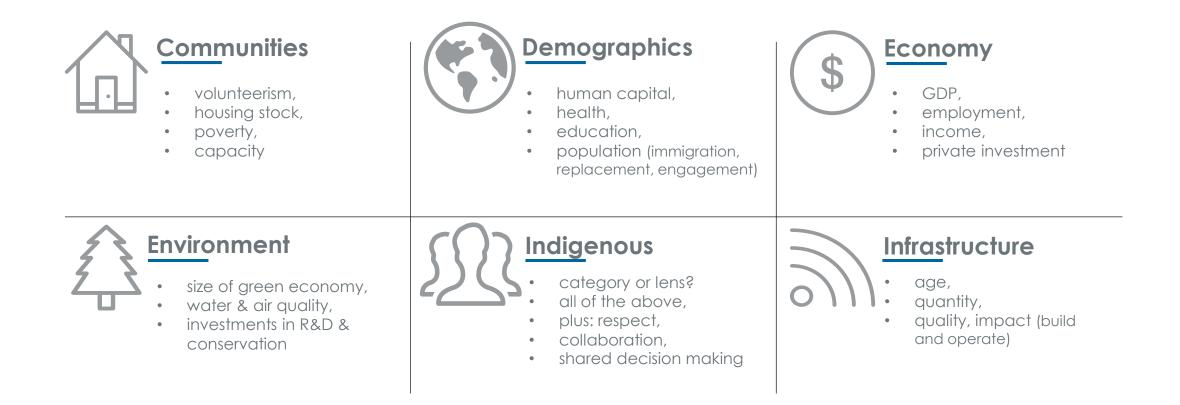
5. Northbynumbers.ca

- Public standing open invitation to suggest new measures to include
- Open to discussing financial contribution towards stage 2 (new census data and expanded local measures) in exchange for partner level recognition

6. No.communityaccounts.ca

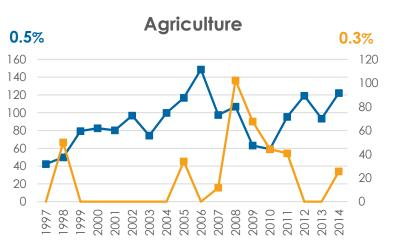
• Combine resources to expedite platform implementation and expedite stage 2 (move to lower levels of reporting)

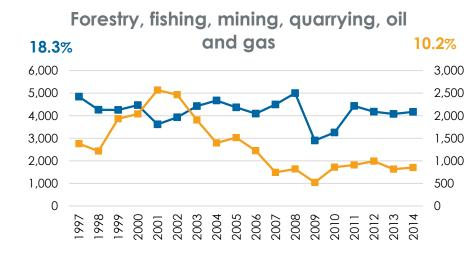
1. Measuring Sustainable Growth

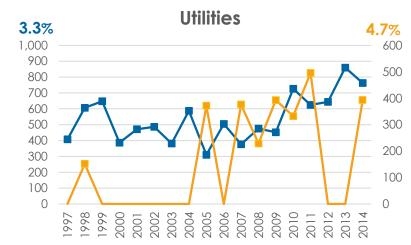


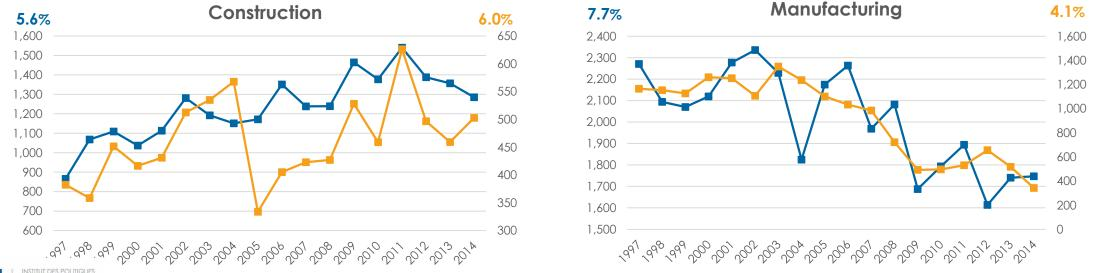
GDP by goods-producing industry (chained 2007 dollars x1,000,000)

Northeast Ontario









NORTHERN POLICY INSTITUTE DU NORD

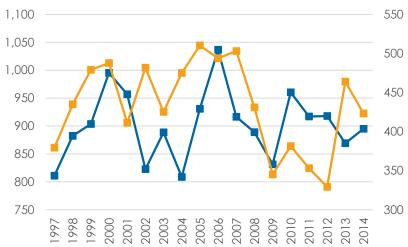
culations based on Statistics Canada, CANSIM database, tables 282-0125 and 379-0030.

GDP by services-producing industry

3.9%

-----Northeast Ontario Northwest Ontario






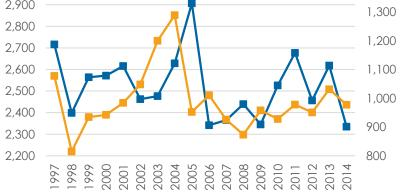
2014

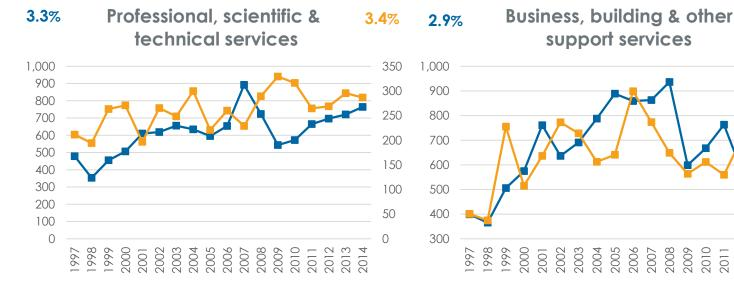
Transportation and Warehousing

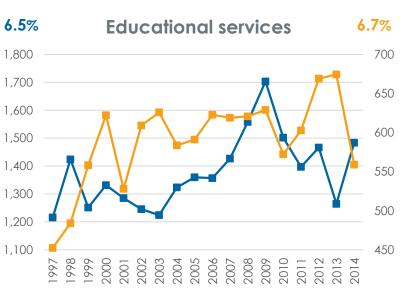
5.1%

3.2%









Source: Author's calculations based on Statistics Canada, CANSIM database, tables 282-0125 and 379-0030.

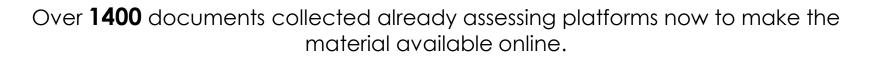
2. Knowledge North

Online searchable library

- Reports
- Policy statements
- Formal submissions
- Research papers
- Discussions papers
- Position papers

Sorted into our six areas of interest:

- Communities
- Demographics
- Environment
- Economy
- Indigenous
- Infrastructure



KNOWLEDGE NSORTH

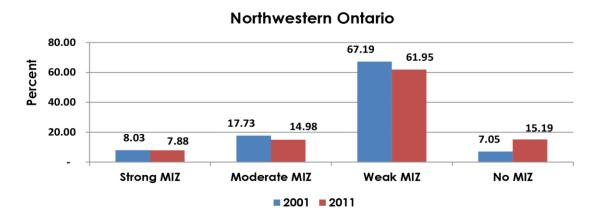
Research Findings: Northeast outperforms Northwest

- Educational attainment for the Indigenous population is much higher in the NE than the NW.
- Average income for everyone is higher in the NE than the NW.
- Dependency on government transfers is lower in the rural NE than in the rural NW.
- Participation rates are higher and unemployment rates lower in the very rural and remote parts of the NE than in the NW.
- There is a higher percentage of rural income earners in the NE than the NW (more people have jobs).
- There is greater economic activity in strongly rural areas in the NE than the NW.

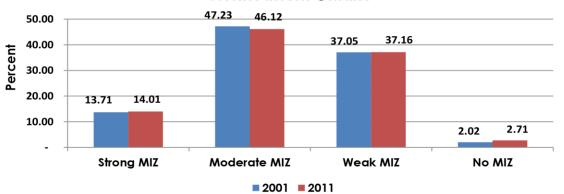
Why? Think CONNECTIVITY

Source: It's what you know (and where you can go), Northern Policy Institute 2015

Connectivity – Northeast grid versus Northwest spines









3. Enhancing Data Usage

Baseline setting:

• Ontario, Northern Ontario, NE/NW, Census Districts, Communities (CSDs)

Data education:

- Labour Market 101
- Northbynumbers.ca "how to"
- No.communityaccounts.ca "how to"

Usage Assessment - Northern Directions

- Concordance analysis of community strategic plans
- Alignment with internal capacity
- Alignment with external realities

Baseline Setting: Consistent Primary Data Collection

Northern Surveys Project

Consistent data collection tools across the north (municipalities, chambers, other?)

Working with LEPCs

- Employerone local labour demand
- Vicinity Jobs local labour demand
- Magnet local labour supply

Working with United Way

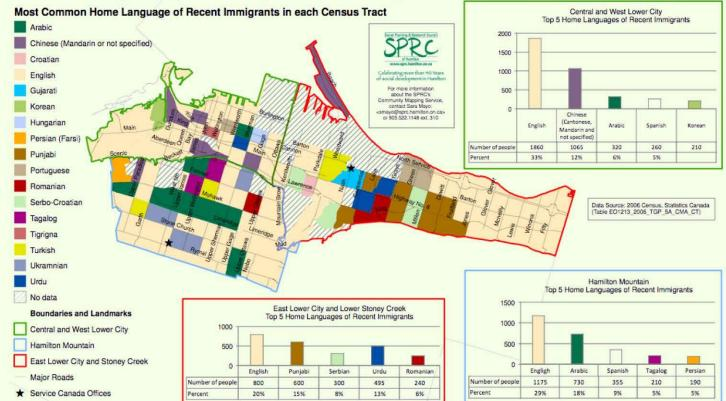
• Benchmarking progress against racism and exclusion

4. Northern Ontario Data Consortium



Service needs assessment Hamilton, Ontario





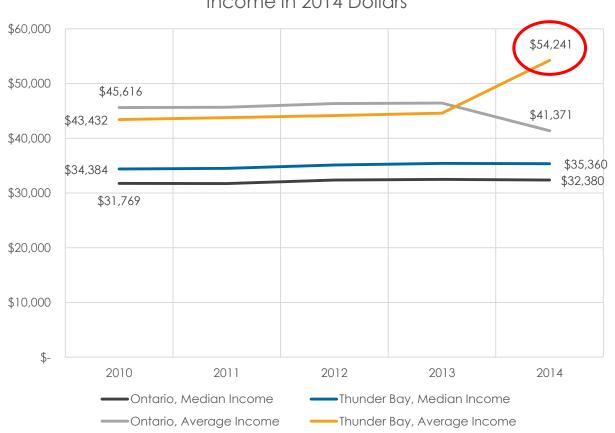
Recent Immigrants (2001-2006) in Selected Regions of Hamilton: Home Languages



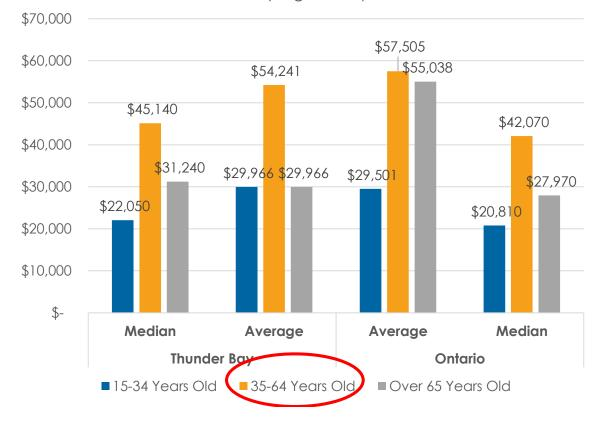


Income by Population Group, 2011





Income in 2014 Dollars



Income by Age Group, 2014

Sources: Taxfiler, City of Thunder Bay. Inflation from the Bank Of Canada

5. NorthByNumbers

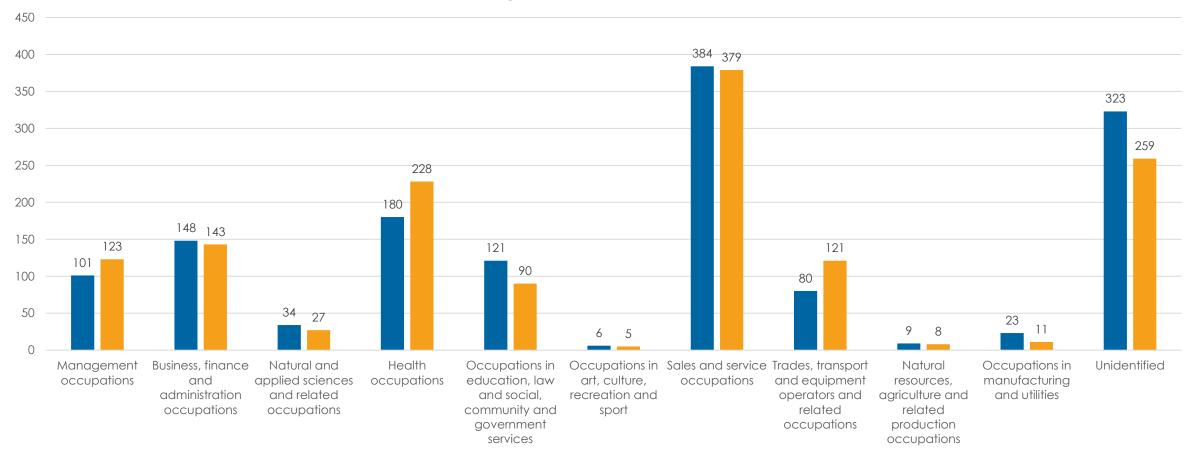


Northern Ontario data is now just a click away. Northern Policy Institute, North Superior Workforce Planning Board, and the Sault Ste. Marie Innovation Centre are pleased to launch **Northbynumbers.ca**, an **interactive data tool** that displays Northern Ontario census data from between 2001 and 2011.

Identity, income, housing, education, employment, mobility, age and population statistics – at the District, community and even neighborhood level!*

* - where available

1,409 Job Postings in Thunder Bay in the Third Quarter of 2016 1,394 Job Postings in Thunder Bay in the Fourth Quarter of 2016



Job Postings by Occupation, Thunder Bay

■2016 - Q3 ■2016 - Q4

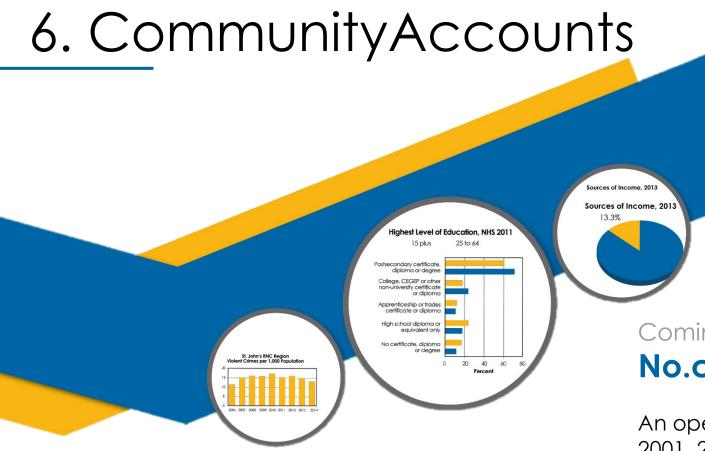
Top 5 Job Vacancies by Occupation Category in Thunder Bay: Sales and Services, and Health Occupations in High Demand

Thunder Bay, Q4 2016	Number of Vacancies
Registered nurses and registered psychiatric nurses	106
Other sales related occupations	75
Retail and wholesale trade managers	66
Other customer and information services representatives	56
Licensed practical nurses	50

Occupations Offering Higher Wages in Northwestern Ontario than in Ontario

Offered Wages by Occupation, 2016 Q3	Northwestern Ontario	Ontario	Difference Between NW and Ontario
Maintenance and equipment operation trades	\$26.30	\$23.10	\$3.20
Office support occupations	\$19.40	\$16.80	\$2.60
Assisting occupations in support of health services	\$19.70	\$17.60	\$2.10
Care providers and educational, legal and public protection support occupations	\$19.25	\$17.50	\$1.75
Professional occupations in nursing	\$33.55	\$31.85	\$1.70
Service supervisors and specialized service occupations	\$14.05	\$13.50	\$0.55

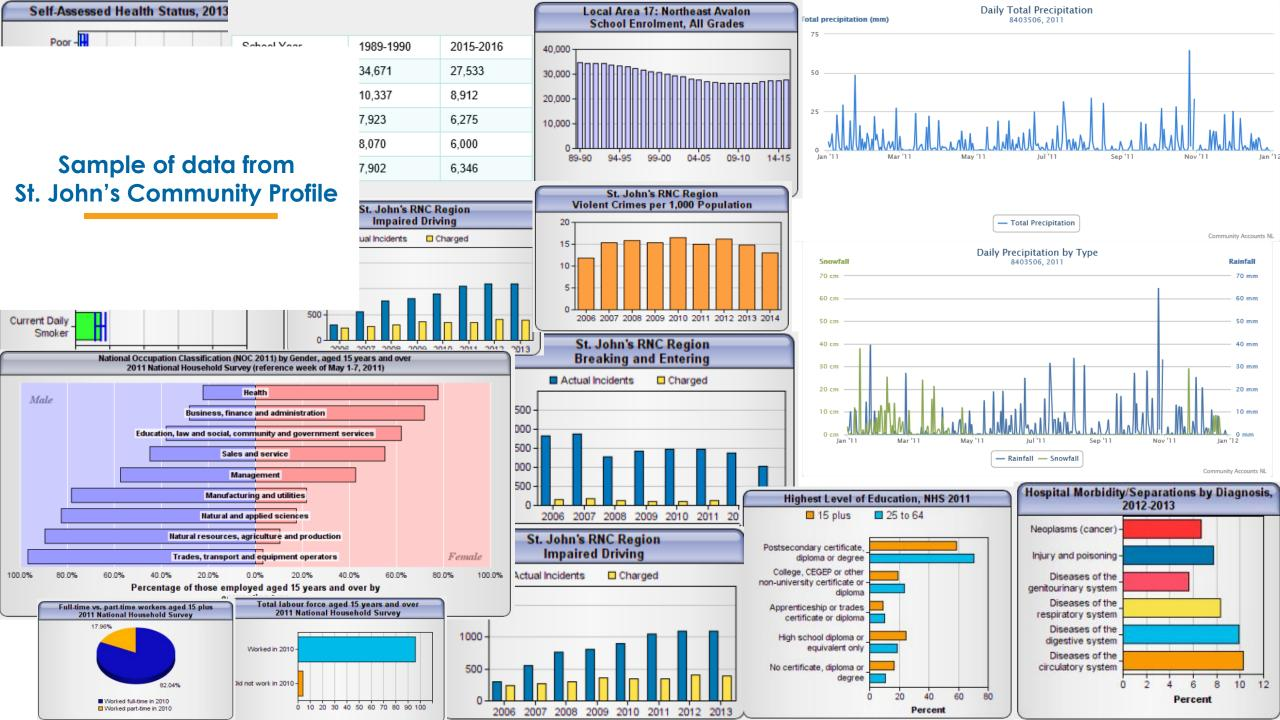
Source: Statistics Canada, Job Vacancy and Wages Survey, Cansim Table 285-0003



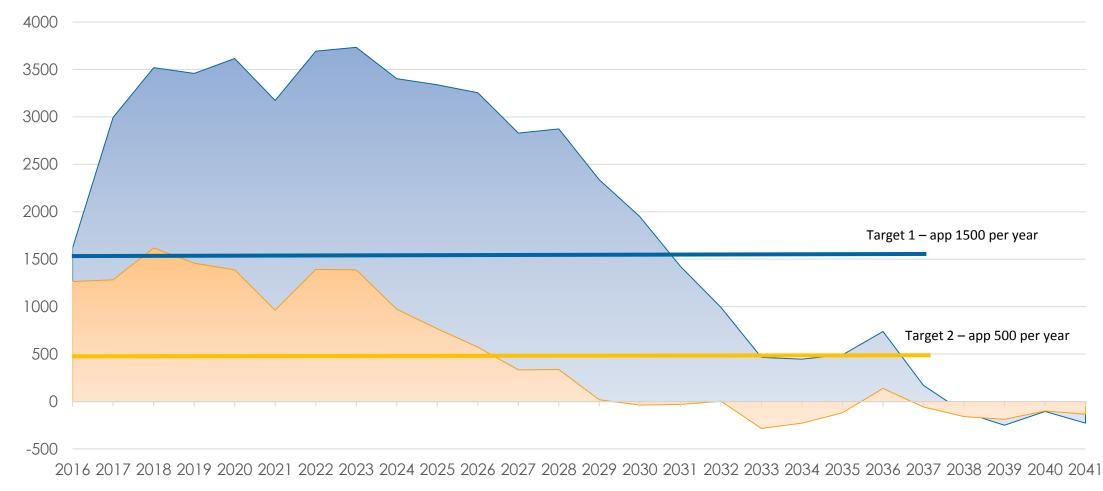
Coming soon No.communityaccounts.ca

An open access online information system with data from 2001, 2006, 2011 and 2016! Indicators of community well-being, profiles, tables, charts and a link to **northbynumbers.ca** NPI's existing public GIS tool for understanding your community and our region....

Not just Census numbers but taxfiler, health, crime and other local data too!

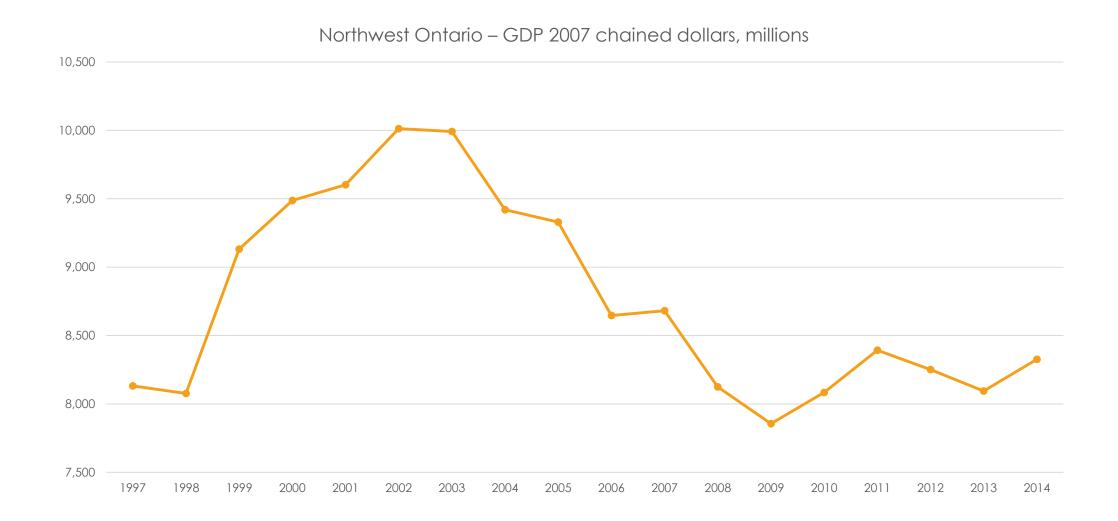


Required Annual Net Migration – Thunder Bay



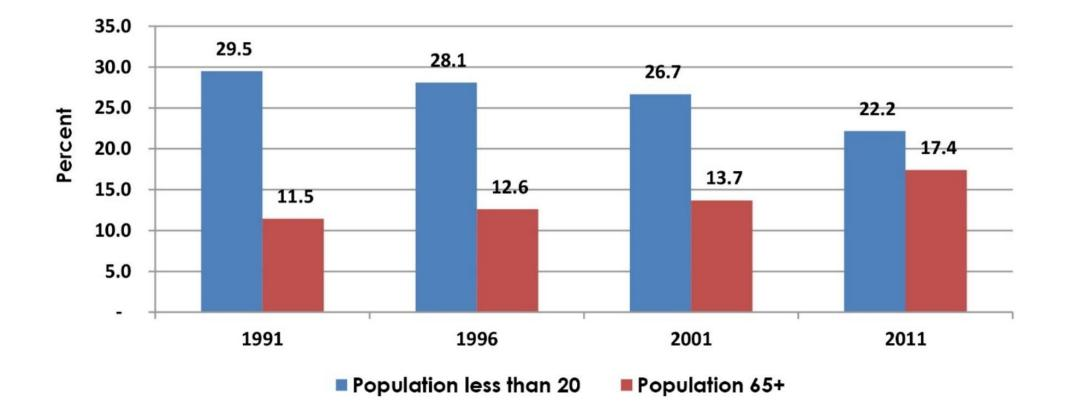
Annual Net Migration, Target 1
Annual Net Migration, Target 2

But things are going better, aren't they?

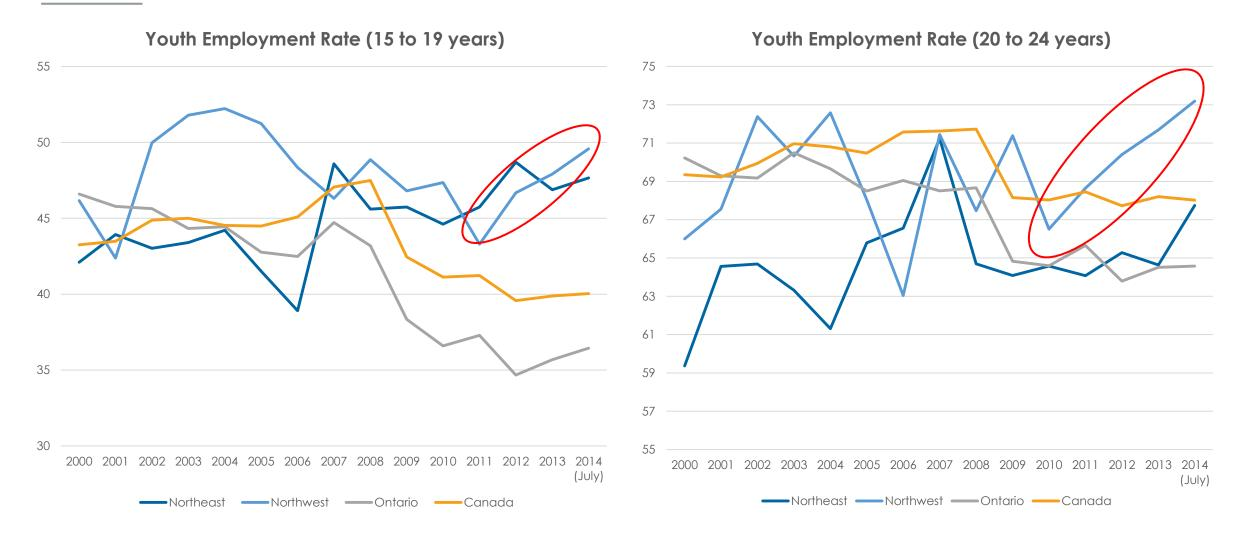


Source: Author's calculations based on Statistics Canada, CANSIM database, tables 282-0125 and 379-0030.

If we were getting younger, but we are not



Declining DDR, A Bright Spot - Youth Employment Rate



Source: Author's calculations based on Statistics Canada, custom tabulation.

Coming Soon

- Basic Income series of papers on delivering a basic income in Northern Ontario, conference presentations already available online www.northernpolicy.ca
- Northern Projections labour SUPPLY and education projections for all 11 northern districts
- Education Options our people need it: college, university and on the job
- Economic Regions Kenora is NOT Thunder Bay, and the north is not the FAR north
- Growth Plan(s)- are we on the same page, is it the right one?
- Immigration we are the future of the people trapped in the GTA

Get Inspired. Get Involved Stay informed. Join the Conversation.



www.northernpolicy.ca

Thank you. Merci. Miigwetch.

NORTHERN INSTITUT DES POLITIQUES POLICY INSTITUTE DES POLITIQUES

www.northernpolicy.ca